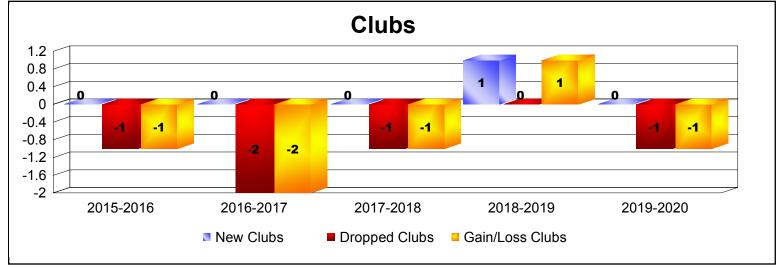
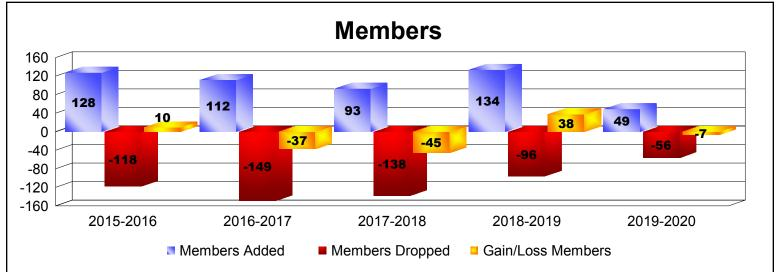
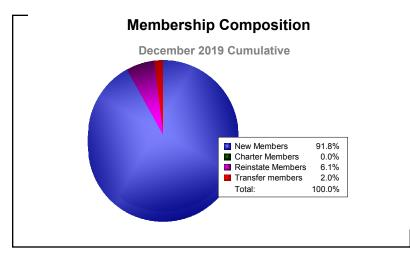
District 11 B2

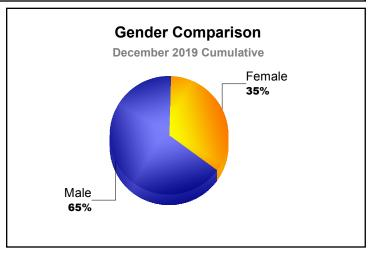
As of December 2019 Cumulative

Year	New Clubs	Dropped Clubs	Gain/ Loss Clubs	New Members	Charter Members	Reinstate Members	Transfer Members	Total Member Added	Total Members Dropped	Gain/ Loss Members
2015-2016	0	-1	-1	92	0	27	9	128	-118	10
2016-2017	0	-2	-2	101	2	5	4	112	-149	-37
2017-2018	0	-1	-1	83	0	5	5	93	-138	-45
2018-2019	1	0	1	98	22	11	3	134	-96	38
2019-2020	0	-1	-1	45	0	3	1	49	-56	-7
Average	0	-1	-1	84	5	10	4	103	-111	-8









MBR0065 Page 1 of 1 1/6/2020 4:31:26AM